# OAVT's 2018 Wage & Compensation Survey



rvey,

or RV g a 2.75% ms (Both Canada ot November 20

reminder, the OAVT does not set these wages, nor can we enform snapshot of what is happening across Ontario. If you feel you the OAVT wants to provide you with the tools to help you advoc

## RVT Wages, By Years of Experience

Years as an RVT	Number of Respondents	Average Wage (Per Hour)
< 1		
1-2		
3-4	125	\$18.85
5-6	126	\$19.88
7-8	115	\$21.45
9-10	81	\$22.42
11-14	121	\$23.41
15-18	102	\$25.13
19-24	87	\$26.44
25-30	37	\$22.97
31 or more	19	\$31.27



of RVTs said they have **not been unemployed** at any time over the last 12 months

### RVT Wages, By Sector\*

Sector	Number of Respondents	Average Wage (Per Hour)
Small Animal Vetering		
Mixed Animal Vete Equine, Food Anim		
Large Animal Veter (equine only)		
Emergency / 24 Ho		
Shelter Medicine	34	\$24.32
Veterinary Teaching Hospital	13	\$32.27
Specialty / Referral Practice	48	\$24.51
Lab Animal Science	42	\$30.36
Educator – Veterinary Technology Progra	am 14	\$36.95
Office/Practice Manager	18	\$26.86
Industry Sales / Marketing	25	\$29.12

\*Many RVTs identified other sectors (zoo/wildlife, food animal, self-employed, etc.) however the data was not included here as there were less than 10 respondents in each of those sectors

### Did You Know 🖓

#### Average vs. Median

- While the average wage of all RVTs in Ontario was \$21.63, the median was exactly \$20.00.
- 64% of RVTs said they received a raise in the last 12 months. The average wage increase was \$0.86, and the median was \$0.50

#### **Raising the Bar**

While many RVTs reported having additional titles or certifications, the most common among respondents were: an undergrad degree (17%), an additional college diploma (5%), RLAT or RMLAT (4%), Wildlife Rehabilitation Certificate (3%), masters degree (1%), VTS (1%), Certified Canine Rehabilitation Practitioner (1%), Certified Dog Trainer / Behaviour Consultant (1%)

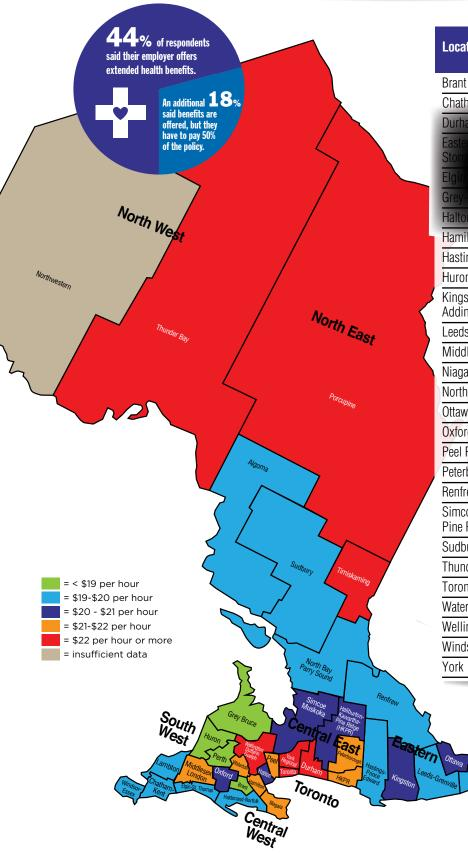
#### **Vacation Time**

73% of respondents said they get 2-3 weeks vacation.

#### **Sick Days/Personal Days**

- 18% of respondents receive only 1 paid sick day/ personal day or less
- 30% of respondents receive 2 days
- 13% of respondents receive 3 days
- 15% of respondents receive 5 days

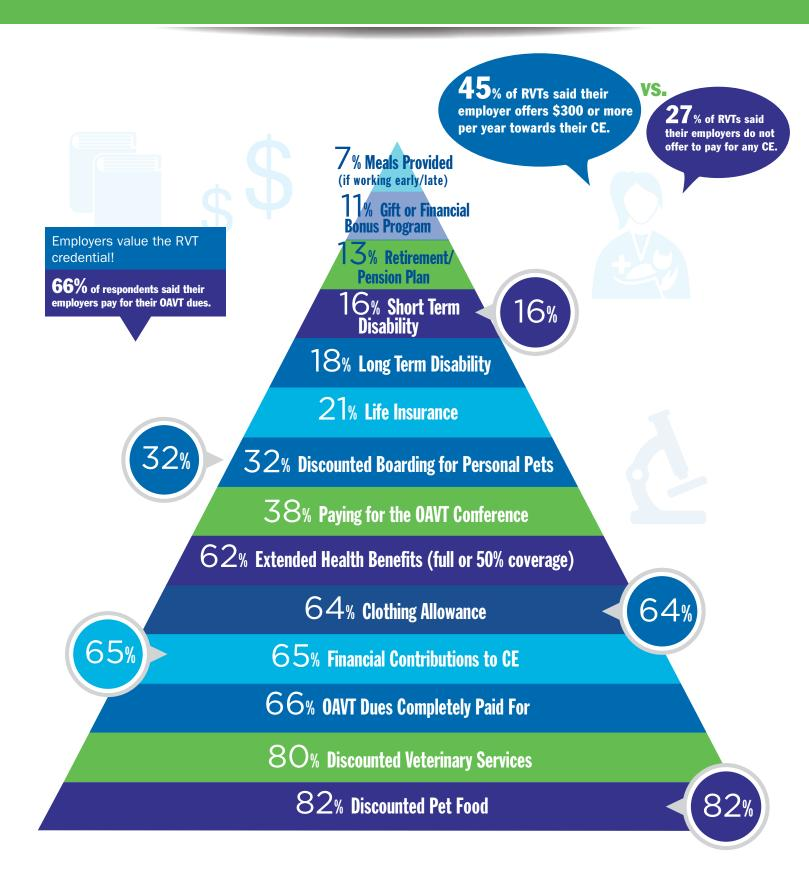
## RVT Wages, By Location



Location	Number of Respondents	Average Wage (Per Hour)
Brant County	12	\$18.04
Chatham-Kent / Lambton	17	\$19.48
Durham Region	40	\$22.08
Eastern O Storn		
Elgin		
Grey-Brus		38
Halton Region		\$20.22
Hamilton-Wentworth	47	\$21.44
Hastings-Prince Edward	11	\$19.22
Huron / Perth	14	\$18.75
Kingston, Frontenac and Lennox & Addington	35	\$20.43
Leeds, Grenville & Lanark	17	\$19.41
Middlesex-London	56	\$21.70
Niagara Region	31	\$21.78
North Bay-Parry Sound	10	\$19.09
Ottawa-Carleton		
Oxford Count		
Peel Region		
Peterborough		
Renfrew		\$19.92
Simcoe-Muskoka / Haliburton-Kawart Pine Ridge (HKPR)	ha- 64	\$20.70
Sudbury / Algoma	21	\$19.94
Thunder Bay/ Porcupine / Timiskamin	ig 10	\$24.10
Toronto	130	\$24.35
Waterloo	50	\$21.63
Wellington-Dufferin-Guelph	44	\$25.14
Windsor-Essex	33	\$19.89
York	63	\$24.98

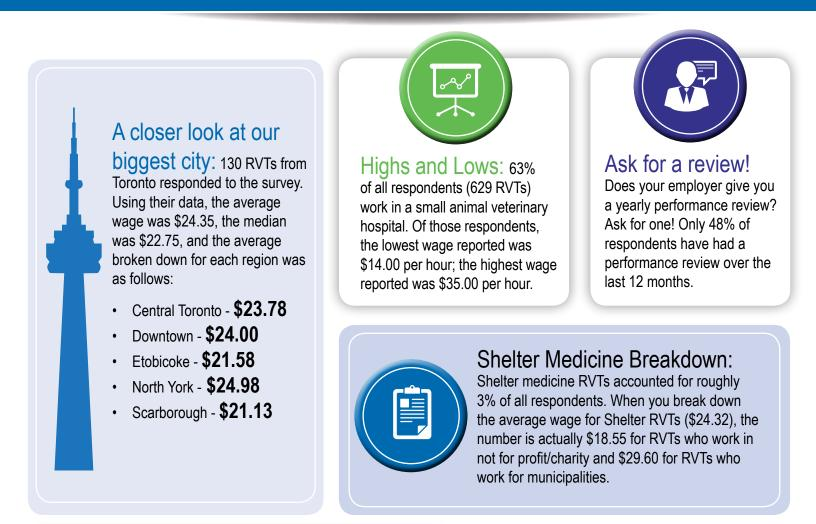
## Additional Compensation

A breakdown of the percentage of respondents who reported having additional compensation from their employers (aside from wages).



## **Digging Deeper**

Taking a closer look at some of the data collected from RVT respondents.





Snapshot of the RVT Workforce: Of our 993 respondents...

- 9% reported being on maternity/paternity leave at some point over the last 12 months
- 4% reported being on medical leave at some point over the last 12 months
- 16% of respondents said they have only been at their current workplace for less than 1 year; 26% have been at their current workplace 1-2 years and 17% have been at their current workplace 3-4 years. (On the flipside, 5% of respondents have been at their current workplace for 18 years or more!)



### Highest Paid Region:

While the average wage in Wellington-Dufferin-Guelph was the highest in the province (\$25.14), the average dropped to \$22.14 when we removed the wages of RVTs working in the veterinary teaching hospital. This aligns closely with the median for all RVT wages in Wellington-Dufferin-Guelph, which was \$22.25.